









Website: www.clickdeck.com.au

Address: 1/1821 Ferntree Gully Rd,

Email: info@exolux.com.au

Ph: (03) 8202 5166

Ferntree Gully 3156





Follow us on: 📵 👔







A PRODUCT BY DECKING PRODUCTS



BUILD FASTER, BUILD SMARTER WITH CLICKDECK®

MODULAR ALUMINIUM SUBFLOOR SYSTEM

ALUMINIUM SUBFLOOR SYSTEM

WHY CHOOSE AN ALUMINIUM SUBFRAME OVER A TIMBER SUBFRAME?

A timber subframe is very susceptible to issues with moisture ingress which inturn causes warping, bowing and premature failure of the subframe.

> Dont waste your money on a timber subframe that will fail Build Smarter with the CLICKDECK aluminium subframe

THE FAST, EASY AND LONG-LASTING SOLUTION



2 year old H3 treated pine deck frame on concrete



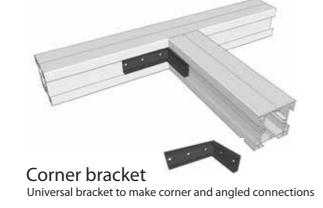
5 Year old deck frame



TIMBER FRAME FAILURE Trex Decking boards still in perfect condition but full frame replacement needed.

SEE OUR SIMPLE BRACKET SYSTEM BELOW









CLICKDECK IS THE LONGEST LASTING SUBFRAME SYSTEM ON THE MARKET.

LONGEVITY **ULTRA LOW HEIGHT CAPABLE BUILDING CODE COMPLIANT FASTER INSTALLATION** LARGER SPANS TERMITE PROOF **NON - COMBUSTIBLE FRAME**

PRODUCT SUPPLY:

- Loose supply Cut onsite
- Stock lengths: 2.4m, 3.6m, 4.8m, 6m
- Kit form cut to customer lengths.

SERVICE AND SUPPORT:

- Estimating service
- Full design service
- In house engineering and construction drawings
- Fast manufacturing lead times
- Australia wide delivery
- Onsite assistance and installation



FOR MORE INFORMATION ON INSTALLATION



Works with both composite and natural timber decking




CLICKDECK®

Clickdeck Aluminium Waterproof Subframe

Please ask us about our composite decking options

Australian Standards compliant: AS1164.2, AS1170

Minimum Build height: 30mm incl support



28 Profile



110 Profile



Pedestal supports



Post supports

COMPATIBLE SURFACES

AUSTRALIAN MADE & ENVIROMENTALLY FRIENDLY

POWDERCOATED IN **TEXTURA MONUMENT**









55 Profile











PROJECT PICTURES

DESIGN ASSISTANCE



















SERVICE AND SUPPORT:

- Estimating service Full design service
- In house engineering and construction drawings

SPECIFICATION ASSISTANCE:

- CAD Drawings
- Structural Computations
- Certifications
- Form 126 (VIC)
- Form 15 (QLD)

FABRICATION:

- Custom bracket manufacturing
- Project specific solutions
- Modular construction

- Fast manufacturing lead times
- Australia wide delivery
- Onsite assistance and installation

ONSITE MANAGEMENT:

- Project manager services
- Technical Assistance
- Installation
- Preworks planning

AFTER SERVICE CARE:

- Onsite Inspections

- Warranty assistance



COMMERCIAL PROJECTS



